




# SIMn-PSPL-BO-V1A

## 1. Description:

SIMn-PSPL-BO-V1A is a simple push in-pull out nano SIM card socket breakout board. It brings all 6 pins of a nano SIM card socket to screw terminal blocks or headers for easy testing, prototyping and breadboard connection. For breadboard connections, user can use the 6pin header on the bottom for a sideways connection. User can also use the two 6pin headers on both sides of the breakout board to connect to the front end of the breadboard for a steady connection.



### 2. Features:

- All 6 pins of a nano SIM card socket brought out to headers or screw terminal blocks
- Various connecting method chosen by users.
- 2 mounting holes with 2mm diameter hole size
- 1.0"(25.4mm)X0.9"(22.86mm) board dimensions




Figure 1: Parts inside the kit

(Note: the module is not assembled, user can decide which connector to use on the module.)

#### 3. Parts:

- 1) 1pc X SIMn-PSPL-BO-V1A PCB
- 2) 1pc X Push In-Pull Out SIM card socket
  3) 1pc X 6pin 0.1"(2.54mm) spacing
- terminal block 4) 10c X 12nin 0 1"(2 54mm) beader
- 4) 1pc X 12pin 0.1"(2.54mm) header




Figure 2: Example of connecting the SIMn-PSPL-BO-V1A on a breadboard








Figure 3: SIMn-PSPL-BO-V1A (Push in-Pull out type)

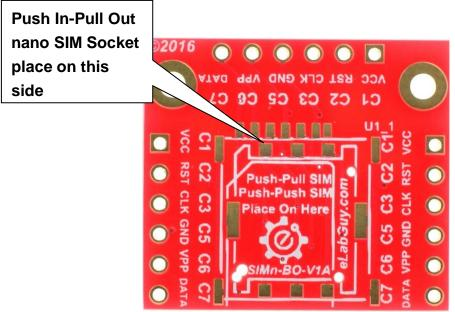



Figure 4: SIMn-PSPL-BO-V1A PCB

### **Related products from eLabGuy:**



SIMn-PSPS-BO-V1A (Push in-Push out Type)



SIMn-H-BO-V1A (Hinged Type)